Across the Universe

Policy Support for Employment and Revenue in the Pandemic Recession

Ryan A. Decker Robert J. Kurtzman Byron F. Lutz Christopher J. Nekarda

Board of Governors of the Federal Reserve System

January 4, 2021

The analysis and conclusions set forth are those of the authors and do not indicate concurrence by other members of the research staff or the Board of Governors of the Federal Reserve System

Pandemic Recession direct-lending programs targeted nearly every size and type of business and government

| Activity Measures at 0.5. Businesses and Governments, 2019 | | | | | | |
|------------------------------------------------------------|----------------|----------------------|--------------------------|---------------------------------|----------------------------------|--|
| Lend | ing program | Firms or entities | Employment (millions) | Annual payroll (billions) | Annual receipts (billions) | |
| 20. | PPP | 33,801,424 | 94.4 | 3,433 | 16,456 | |
| 21. | Main Street | 93,532 | 39.7 | 2,561 | 14,367 | |
| 22. | CCFs | 454 | 25.6 | 1,720 | 11,834 | |
| 23. | Muni LF | 90,126 | 19.8 | 1,655 | 2,914 | |
| Mem | io: No program | 1 | 4.8 | 466 | 3,464 | |

Activity Measures at U.S. Businesses and Governments, 2019

Notes: PPP stands for the Paycheck Protection Program. "Main Street" is shorthand for the Main Street Lending Program. CCFs stands for the Corporate Credit Facilities. "Muni LF" is shorthand for the Municipal Liquidity Facility.

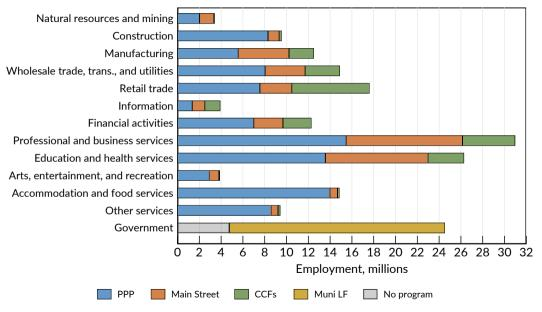
Pandemic Recession direct-lending programs targeted nearly every size and type of business and government

| Activity Measures at 0.5. Businesses and Governments, 2019 | | | | | | |
|------------------------------------------------------------|----------------|----------------------|--------------------------|---------------------------------|----------------------------------|--|
| Lend | ing program | Firms or entities | Employment (millions) | Annual payroll (billions) | Annual receipts (billions) | |
| 20. | PPP | 33,801,424 | 94.4 | 3,433 | 16,456 | |
| 21. | Main Street | 93,532 | 39.7 | 2,561 | 14,367 | |
| 22. | CCFs | 454 | 25.6 | 1,720 | 11,834 | |
| 23. | Muni LF | 90,126 | 19.8 | 1,655 | 2,914 | |
| Mem | io: No program | 1 | 4.8 | 466 | 3,464 | |

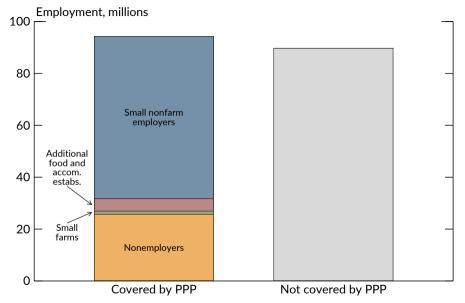
Activity Measures at U.S. Businesses and Governments, 2019

Notes: PPP stands for the Paycheck Protection Program. "Main Street" is shorthand for the Main Street Lending Program. CCFs stands for the Corporate Credit Facilities. "Muni LF" is shorthand for the Municipal Liquidity Facility.

Sector-level exposure to programs depends on firm size



Example: PPP targeted a vast number of jobs



Supplementary slides

Table 1. Activity Measures at U.S. Businesses and Governments, 2019

| Class | ; | Firms or entities | Employment (millions) | Annual payroll (billions) | Annual receipts (billions) |
|-------|--------------|----------------------|--------------------------|---------------------------------|----------------------------------|
| 1. | Private | 33,895,438 | 159.6 | 7,714 | 42,656 |
| 2. | For-profit | 5,654,255 | 114.7 | 6,517 | 38,468 |
| 3. | Small | 5,636,791 | 55.2 | 2,729 | 13,765 |
| 4. | Medium | 17,020 | 35.5 | 2,220 | 13,306 |
| 5. | Large | 444 | 23.9 | 1,568 | 11,397 |
| 6. | Nonprofit | 438,789 | 16.9 | 828 | 2,447 |
| 7. | Small | 435,976 | 7.3 | 267 | 887 |
| 8. | Medium | 2,753 | 6.9 | 386 | 1,048 |
| 9. | Large | 60 | 2.6 | 175 | 513 |
| 10. | Farms | 2,023,619 | 2.3 | 33 | 377 |
| 11. | Small | 1,947,453 | 1.3 | 10 | 118 |
| 12. | Medium | 76,166 | 1.0 | 23 | 259 |
| 13. | Nonemployers | 25,778,775 | 25.8 | 336 | 1,364 |

(continued)

Table 1. Activity Measures at U.S. Businesses and Governments, 2019

| Class | 5 | Firms or entities | Employment (millions) | Annual payroll (billions) | Annual receipts (billions) |
|-------|--------------|----------------------|--------------------------|---------------------------------|----------------------------------|
| 14. | Government | 90,127 | 24.5 | 2,120 | 6,378 |
| 15. | Federal | 1 | 4.8 | 466 | 3,464 |
| 16. | Civilian | 0 | 2.8 | 302 | 0 |
| 17. | Armed forces | 0 | 2.0 | 163 | 0 |
| 18. | State | 51 | 5.5 | 479 | 1,515 |
| 19. | Local | 90,075 | 14.3 | 1,176 | 1,399 |

Notes: Blue shading indicates covered primarily by the PPP. Orange shading indicates covered primarily by Main Street. Green shading indicates covered primarily by the CCFs. Yellow shading indicates covered by the Muni LF. For state and local governments, receipts refers to own-source general and utility revenue.

Figure 1. Employment at U.S. Businesses and Governments, 2019

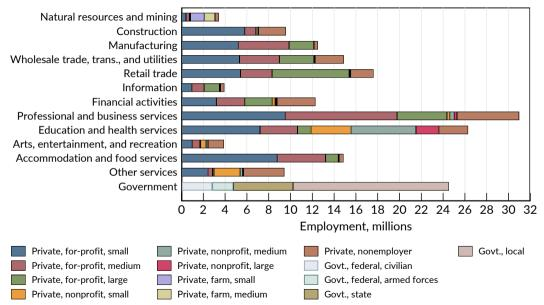


Table 3. Comparison with the BLS Business Universe

| | | | Employment | | Estab. | Annual payroll |
|-------|-----------------|-----|------------|-----|--------|-------------------|
| Class | | CES | QCEW | CPS | QCEW | QCEW |
| 1. | Wage and salary | | | 91 | | |
| 2. | Nonfarm | 97 | 95 | 92 | 122 | 94 |
| 3. | Private | 96 | 94 | 91 | 118 | 101 |
| 4. | Government | 101 | 100 | 95 | | 68 |
| 5. | Farm | | 33 | 47 | 4 | 92 |
| 6. | Self employed | | | 62 | | |

Percent of corresponding measure from table 1

Notes: Empty cells indicate data for comparison are not available.

Table 4. Comparison across Alternative Data Sources

| | | | Employment | | | Firms | Estab. |
|-------|-----------------|-----|----------------|---------------|--------------|--------------|--------------|
| Class | | ADP | Compu- stat | Home- base | D&B/ NETS | D&B/ NETS | D&B/ NETS |
| 1. | Private nonfarm | 20 | 22 | | 120 | 76 | 78 |
| 2. | Small | 25 | - | 1 | 130 | 76 | 78 |
| 3. | Medium | 30 | 16 | | 121 | 115 | 105 |
| 4. | Large | 10 | 85 | | 81 | 54 | 47 |

Percent of corresponding universe measure

Notes: ADP, Compustat, and Homebase are expressed as a percent of nonfarm private employer universe from table 1. DB/NETS are expressed as a percent of nonfarm private employer plus nonemployer universe. Empty cells indicate data for comparison are not available. "-" indicates a value below 1 percent. ADP values are rounded to nearest 5 percentage points for confidentiality.